Seasonal Changes in Black Currant Fruit Quality

S. M. Paunovic^{1*}, P. Maskovic², M. Milinkovic¹, Z. Karaklajic-Stajic¹, J. Tomic¹, and B. Rilak¹

ABSTRACT

An experiment was conducted during eight years (2012-2019) to examine the effect of climatic variations (air temperature and precipitation) on the nutritional quality of berries of three black currant cultivars ('Ben Lomond', 'Titania' and 'Čačanska Crna'). HPLC was used for the determination of sugars and organic acids extracted from berries, while ascorbic acid and minerals were evaluated by spectrophotometry. Results indicated that the chemical profile of black currants varied among cultivars. 'Ben Lomond' and 'Čačanska Crna' exhibited excellent chemical characteristics of the berries, primarily in terms of their high sugars and organic acids content, but 'Čačanska Crna' stood out for its highest values of ascorbic acid. Also, seasonal variations caused by temperatures and precipitation affected the biosynthesis of primary metabolites in berries. The heavier precipitation and lower temperatures during berry formation and ripening promoted the accumulation of organic acids and ascorbic acid, as well as minerals P and Fe. Conversely, moderate temperatures and rainfall amounts promoted the synthesis of soluble solids, sugars and proteins, whereas higher temperatures and lower precipitation amount enhanced accumulation of the other tested minerals, PCA analysis showed the correlations among the cultivar/year interactions and identified group patterns. The results showed that the chemical properties of black currant not only depend on the genetic predisposition of the cultivar but also on climatic conditions like air temperature and precipitation, which have an important effect on nutrient metabolism in plants and promote biosynthesis and accumulation of primary metabolites in berries.

Keywords: Climatic variations, Primary metabolites, Ribes nigrum L.

INTRODUCTION

According to the extent of worldwide production, currant has the second place among berry fruits, after strawberry. The present state of black currant (Ribes nigrum L.) production in Serbia is negligible, although there are demands for this fruit species and favorable natural conditions for its growing. The importance of currant growing is mainly based on its early cropping, high and regular yields and relatively less investments in establishment and maintenance of plantations. Black current plants best humid mountainous thrive in

characterized by cool summers, high precipitation amounts and high humidity levels. It is characterized by winter hardiness, while high summer temperatures and drought during summer cause problems in black currant cultivation and directly affect productivity and fruit quality (Nikolić and Milivojević, 2010). The chemical composition of black current changes significantly from year to year, demonstrating the influence of climatic conditions on overall fruit quality (Zheng et al., 2009). Variations in climatic conditions have been documented to result in fruits with different chemical properties. Climatic conditions are one of the

¹ Department of Fruit Growing Technology, Fruit Research Institute, Čačak, Republic of Serbia.

² Department of Chemistry and Chemical Engineering, University of Kragujevac, Faculty of Agronomy, Čačak, Republic of Serbia.

^{*}Corresponding author; e-mail: svetlana23869@gmail.com



important regulate the factors that accumulation biosynthesis and of metabolites in berries (Watson et al., 2002). Notably, temperatures precipitation may have a negative or positive influence on the accumulation of primary metabolites in fruits depending on plant species/cultivars (Davik et al., 2006; Poudel et al., 2009; Uleberg et al., 2012).

In general, berries of black currant are recognized as exceptionally rich sources of sugars and organic acids (Sturm et al., 2003; Kafkas et al., 2006). Changes in the content of sugars and acids can result in changes in fruit taste and flavor (Colaric et al., 2005). Also, berries are an exhaustible source of ascorbic acid and minerals, especially potassium, calcium. magnesium, and iron (Anttonen et al., 2006; Hegedűs et al., 2008; Lefevre et al., 2011). Sugars, acids, ascorbic acid and minerals are significant components contributing to the nutritional value and sensory properties of berries, which are very important in the biological processes of growth and development, as well as in preventing chronic some diseases (Gorinstein et al., 2001). In recent years, climate change has shown warming tendencies, which can negatively affect the quality of black currant berries. Namely, climate change, especially changes in temperature and water availability, directly affects photosynthesis, often a modification of the chemical composition of the fruit, causing alterations in fruit al., quality (Moretti et 2010; Shivashankara et al., 2013; Stewart and Ahmed, 2020). Numerous studies have focused on the chemical properties of black current berry, without examining its quality in response to climatic changes, temperature, and precipitation in different growing years.

Given the above, the purpose of this investigation was to assess berries quality properties of three black currant cultivars and explain how genotype and climatic conditions affect its variation over eight years.

MATERIALS AND METHODS

Plant Materials and Meteorological Data

The research was conducted at the Fruit Research Institute, Čačak, Western Serbia (43° 54' N latitude, 20° 21' E longitude, 242 m altitude), during eight years (2012–2019). Three black currant cultivars of different origins were used: 'Ben Lomond', 'Titania' and 'Čačanska Crna' (Table 1).

The experiment was set up in a randomized block design with three replications of each cultivar (90 bushes of total). During the trial, standard cultural practices (pruning, fertilisation and drip irrigation) were used.

Climate variables, including temperature (°C) and precipitation (mm) were recorded from May (berry formation) to June (berry ripening) during the experimental period (2012–2019). Data were obtained from the Republic Hydrometeorological Service of Serbia (Figure 1).

Black currant berries were sampled during June in full ripeness based on organoleptic properties. Berries were picked from the interior and exterior of each of the 30 bushes (100 g per bush) per cultivar. All samples from each replicate were pooled into a representative sample for further analysis.

Fruit Quality Analysis

Approximately 100 g of fruit from each replicate was used to determine the content of primary metabolites. The soluble solids content was measured by a digital refractometer (Kruss, Germany). Total and invert sugars were assessed using the Loof-Schoorl method by Egan *et al.* (1981) and expressed as percentage. Total acids were assayed by neutralization to pH 7.0 with 0.1N NaOH, and expressed as percentage, while the pH value was measured by a pH Meter (Iskra MA 5707, Slovenia). Protein

Table 1. Origin,	harvest time.	source, a	and puri	pose of black	k currant	cultivars.
------------------	---------------	-----------	----------	---------------	-----------	------------

Cultivar	Origin	Harvest date	Source	Purpose
'Titania'	Altajskaja Desertnaja× (Consort×Kajaanin Musta)	Mid-early (during the second decade of June)	Sweden	Combined traits
'Ben Lomond'	(Brodtorp×Jaslunda) × (Consort×Magnus)	Late (during the third decade of June)	Scotland	(Fresh consumption, freezing and
'Čačanska Crna'	Open pollination of the cv. 'Malling Jet'	Mid-early (during the second decade of June)	Serbia	processing)

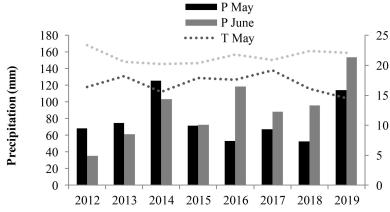


Figure 1. The average monthly temperatures and precipitation from May to June during eight years (2012–2019). P May: Precipitation in May; P June: Precipitation in June; T May: Temperature in May, T June: Temperature in June.

content was determined by Kjeldahl's method. Individual invert sugars were analyzed by HPLC (Thermo Scientific, Finnigan Spectra System, Waltham, MA, USA), as described by Jakopic et al. (2016). Organic acids were analyzed by the HPLC system, as described by Mikulic-Petkovsek et al. (2012). Sugars and organic acids were expressed as milligrams per gram of dry weight. Ascorbic acid content was measured by a Perkin Elmer UV/VIS spectrometer (Lambda 25), and absorbance was measured at 665 nm. Fifty microliters of a sample solution were mixed with 125 µL of MB (c= 0.4 mmol L⁻¹) solution and diluted to 10 mL with distilled water. A linear relationship was obtained between the decreasing absorbance intensity and the concentration of AA in the concentration range of the analytes between 0.001 and 0.05 mol L⁻¹. Results were expressed as milligrams per 100 grams of fresh weight (mg 100 g⁻¹ FW). Minerals of the berries were performed by flame atomic absorption spectrometry using a Varian Spectra AA 200 instrument equipped with a GTA 110 graphite furnace (Varian, USA). The sample (0.3-0.5 g) was weighed on a Denver Instruments analytical balance TB-2150 and coated with 8 mL of concentrated HNO₃ and 1.5 mL of 30% H₂O₂. Digestion was carried out according to the following temperature program: 5 min-250W-180°C (temperature in the reference cell) or 65°C (the temperature at the surface of the cuvette measured sensor IC); 5 min-400W (same temperature



criterion); 5 min-500W (same temperature criterion). After the completion of digestion, contents were quantitatively transferred to a volumetric flask of 50 mL and amended to the line deionized water ASTM class I (0.067 uS). The content of phosphorus was performed by the spectrophotometric method (Paunović *et al.*, 2020). Results were expressed as milligrams per 100 grams of fresh weight (mg 100 g⁻¹ FW).

Statistical Analysis

Experimental data were processed using the Analysis Of Variance (ANOVA, F test). Differences between means during the eight years of the experiment were compared by LSD test at P≤ 0.05 significance levels. Principal Component Analysis (PCA) was used to determine the most important variables that explain the correlations among the cultivar/year interaction and to identify group patterns, using the Statistica 7.0 package (StatSoft, Inc., Tulsa, OK, USA).

RESULTS AND DISCUSSION

Primary metabolites in berries genetically determined, but they can be affected by environmental conditions (e.g. light, photoperiod, temperature, etc.) and genotype×environment interactions (Tiwari and Cummins, 2013). The present results confirm the importance of genotype as the main factor that influenced the concentration of primary metabolites in black current berries. However, the study of climatic conditions in currant cultivation is also important to understand the differences that occur in berries quality. Black current berries have long been recognized as an excellent source of sugars and acids, as well as one of the important sources of ascorbic acid (Tables 2 and 3). Fructose and glucose are the major sugars present in large amounts compared with sucrose. With regard to acids, citric acid is the most abundant acid, while malic acid is present in

minor concentrations. The content of sugars considerably varied among cultivars. 'Čačanska Crna' had the highest content of total and invert sugars, as well as the highest content of fructose, and correspondingly showed the lowest amount of acids in berries. Compared to the other two cultivars, the changes were an average of 18.6% for total sugars, 12.3% for invert sugars and 11.5% for fructose. Also, 'Čačanska Crna' was the cultivar with the highest content of proteins and ascorbic acid, whose detected concentrations were higher by an average of 10.3 and 7.22%, respectively, than the cultivars 'Ben Lomond' and 'Titania'. In contrast, 'Ben Lomond' exhibited the highest content of soluble solids, glucose and sucrose, and relatively higher levels of all tested acids. In the berries of this cultivar, the average content of glucose and sucrose was 12.6 and 29.1%, respectively, higher than the other investigated cultivars, as well as the average content of citric (8.93%) and malic acid (18.6%). These data are comparable with the results of Milivojević et al. (2009) and Raudsepp et al. (2010).

With regard to minerals, the study demonstrated that black currants berries are an inexhaustible source of minerals, which make the berries highly valuable (Tables 4 and 5). Analyses of black currant revealed that the berries contained a high level of macro-elements, especially K, followed by P, Ca, Mg and Na, and, to a lesser amount of micro-elements (Cu, Zn and Fe). 'Čačanska Crna' contained, on average, the highest amounts of P, Na and Ca, whereas 'Ben Lomond' registered higher levels of K, Mg, and micro-elements.

With respect to years, the data in Tables 2 and 3 reveal that the content of sugars and acids changed during the examination years. The heavier rainfall (392.7 mm) and lower air temperature (19.3°C) in 2014 stimulated the biosynthesis of acids, especially citric and malic acids, as well as minerals P and Fe. The value of citric acid in the berries was 2.65 times higher than malic acid. When comparing years, the level of citric and malic acid in 2014 increased by an average

Table 2. Basic chemical properties of black currant berries during an eight-year period. ^a

Cultivar/	Soluble	Total	Invert		Total	Proteins
Year	solids	sugars	sugars	pН	acids	(%)
	(%)	(%)	(%)	_	(%)	
'Ben Lomond'	16.01±0.29 a	9.35±0.28 c	7.60±0.14 c	3.26±0.09 a	2.73±0.11 a	1.09±0.04 b
'Titania'	15.99±0.26 a	12.45±0.42 b	8.57±0.20 b	3.14±0.07 b	2.58±0.08 b	1.08±0.03 b
'Čačanska Crna'	15.43±0.16 b	13.40±0.43 a	9.22±0.28 a	$3.04\pm0.04~c$	2.61±0.09 b	1.21±0.06 a
2012	15.31±0.15 c	10.73±0.67 d	8.11±0.54 cd	3.29±0.04 b	1.52±0.02 f	1.39±0.04 a
2013	16.97±0.37 a	12.40±0.74 c	8.64±0.69 b	3.16±0.03 cd	2.83±0.05 c	1.17±0.01 d
2014	14.39±0.09 d	10.10±0.56 e	7.82±0.40 e	3.08±0.03 e	3.10±0.09 a	1.09±0.01 e
2015	14.93±0.11 c	12.56±0.76 c	8.49±0.61 bc	2.57±0.01 f	2.72±0.04 d	1.25±0.03 b
2016	16.83±0.23 a	14.91±0.88 a	9.47 ± 0.89 a	3.60 ± 0.06 a	2.96±0.07 b	1.40±0.05 a
2017	16.18±0.33 b	13.08±0.82 b	8.85±0.85 ab	3.15±0.03 cd	2.54±0.03 e	0.80±0.01 f
2018	16.89±0.43 a	10.54±0.63 d	8.36 ± 0.56 bc	3.19±0.03 c	2.58±0.04 e	0.71±0.01 g
2019	14.99±0.13 c	9.55±0.47 f	7.98±0.43 e	3.11±0.02 de	2.87±0.06 c	1.22±0.02 c
ANOVA						
Cultivar (A)	**	**	**	**	**	**
Year (B)	**	**	**	**	**	**
A×B	**	**	**	**	**	**

^a (a-g) Mean values followed by a different lower-case letter in each column were significantly different at $P \le 0.05$ (LSD test).

Table 3. Content of individual invert sugars, organic acids and ascorbic acid in black currant berries during an eight-year period. ^a

Cultivar/	Fructose	Glucose	Sucrose	Citric acid	Malic acid	Ascorbic acid
Year	(mg g^{-1})	$(mg 100 g^{-1})$				
'Ben Lomond'	127.06±2.01 b	95.13±2.42 a	19.35±1.41 a	9.45±1.38 a	3.83 ± 0.33 a	207.64±3.49 b
'Titania'	123.89±1.64 c	82.87±1.59 b	13.09±1.17 c	$8.81\pm1.32\ b$	2.98±0.27 b	201.95±3.20 c
'Čačanska Crna'	141.90±2.38 a	83.35±1.97 b	14.33±1.27 b	8.40±1.19 c	3.25±0.30 b	220.73±4.09 a
2012	118.70±1.78 d	72.50±3.14 f	7.28±1.03 e	2.23±0.31 g	1.34±0.13 e	193.44±1.94 f
2013	125.72±2.31 c	76.87±2.62 e	9.94±1.06 d	12.78±1.02 c	3.26 ± 0.37 bc	211.43±2.08 d
2014	139.43±3.92 b	84.19±3.28 d	15.89±1.95 c	19.84±1.25 a	6.12 ± 0.54 a	220.12±2.50 b
2015	147.62±4.18 a	99.41±3.54 a	27.15±2.96 a	14.09±1.10 b	$3.61\pm0.34 b$	218.33±2.37 bc
2016	128.53±2.28 c	94.72±3.51 b	10.32±1.49 d	2.43±0.36 g	1.74±0.21 d	215.19±2.33 cd
2017	129.27±2.47 c	88.58±3.06 c	18.79±2.49 b	5.17±0.51 f	3.43±0.43 b	203.15±2.04 e
2018	121.80±2.96 d	90.31±3.26 c	19.28±2.55 b	6.32±0.74 e	3.55±0.39 b	183.74±1.63 g
2019	132.16±3.23 c	89.67±3.08 c	16.07±2.03 c	8.25±0.94 d	2.93±0.24 c	235.49±2.61 a
ANOVA						
Cultivar (A)	**	**	**	**	**	**
Year (B)	**	**	**	**	**	**
A×B	**	**	**	**	**	**

^a (a-g) Mean values followed by a different lower-case letter in each column were significantly different at P≤ 0.05 (LSD test).

of 4.20 times and 2.46 times, respectively, and the content of P and Fe by an average of 1.10-fold and 1.96-fold, respectively, compared to the other experimental years.

Slightly lower rainfall amounts (322.4 mm) and higher temperatures (19.6 °C) in 2019 had a positive effect on the content of ascorbic acid (235.47 mg.100 g⁻¹). Generally, ascorbic acid accumulation in the

berries was 1.14-fold higher compared to the other years.

The data are in agreement with the reports of Rubinskiene *et al.* (2006) and Vagiri *et al.* (2013), who found that higher amounts of rainfall and lower air temperatures during the growing season favor the synthesis of larger amounts of acids and ascorbic acid in the fruit. According to Lister *et al.* (2002),



black currants grown in the north have higher levels of ascorbic acids than those grown in the south. Conversely, Walker *et al.* (2010) detected that black currant growing on south-facing slopes contained 20% more ascorbic acid than black currant grown on north-facing slopes. Besides, Zheng *et al.* (2009) and Kaldmae *et al.* (2013) noted that temperature is negatively correlated with ascorbic acid content, as opposed to rainfall. Similarly, Sim *et al.* (2017) recorded a positive correlation between rainfall and the content of malic acid in chokeberry and blueberry.

Compared to 2014 and 2019, in 2016 air temperature increased by 1.6°C and precipitation amount decreased by 81.1 mm, which contributed to the increased metabolic accumulation of total sugars by 1.39-fold and invert sugars by 1.14-fold. It is assumed that higher temperature and more moderate rainfall directly increased the level of total and invert sugars, and decreased the concentration of acids in 2016. Also, the level of proteins was higher by 1.35-fold, as well as pH value by 1.17-fold than in the other tested years. The soluble solids content was relatively stable during the experimental years, given that their high value was recorded in 2013, 2016, and 2018. These years were characterized by higher average annual air temperatures (19.4, 19.7, and 21.0°C, respectively), and lower total precipitation (136.2, 171.6, and 148.5 mm, respectively), which is in agreement with the findings of Brennan (1996), who reported that warm weather conditions increase the soluble solids content and accumulate less acids in the fruits.

The synthesis of individual invert sugars content was the highest in 2015, which had more moderate air temperatures (19.1°C) and rainfall amounts (144.0 mm). Fructose, glucose and sucrose were identified in black currant berries and concentrations ranged between 118.70–147.62, 72.50–99.41, and 7.28–27.15 mg g⁻¹, respectively. The fructose content was 1.50 times higher than glucose and 8.39 times higher than sucrose, which is comparable with the research by

Boccorh et al. (1998), who reported that the ratio of fructose/glucose in black current berries differed from 1.2 to 1.6 depending on the year. The proportion of individual sugars also varied with year. Berries harvested in 2015 contained 1.15-fold fructose, 1.17-fold glucose and 2.19-fold sucrose concentration compared to the other experimental years. Sucrose was more variable during the study compared to fructose and glucose. These results can be supported by the findings of Rubinskiene et al. (2006) and Kaldmae et al. (2013), who reported a positive correlation between air temperature and the content of soluble solids and sugars, and a negative correlation between rainfall and these parameters. Similarly, Zheng et al. (2009) and Vagiri et al. (2013) discovered that elevated temperatures promote accumulation of soluble solids and invert sugars in black currants. It is important to note that the concentration of these compounds was higher in currant fruits cultivated in the southern regions as compared to those grown in the northern regions. Contrary, Woznicki et al. (2017) found a decrease in fructose and glucose content in black currant berries with increasing temperature.

Extremely high average temperatures (23.4°C) and uncharacteristic drought (35.4 mm total rainfall) during berry ripening in 2012, favored accumulation of minerals K, Na, Ca, Mg, Cu and Zn in the berries, causing their increase compared to the other experimental years (Tables 4 and 5). The main macroelement in black currants berry was K, and the microelement Fe, confirming the previously established finding by Perkins-Veazie and Collins (2001), Hegedűs et al. (2008) and Lefevre et al. (2011). The level of K ranged from 305.79 mg 100 g⁻¹ (2016) to 352.78 mg 100 g⁻¹ (2012) and was 1.09 times higher than in other years. The content of all examined significantly varied during the study period. The level of macro- (P, Na, Ca, Mg) and microelements (Cu and Zn) was higher in 2012, probably due to the increased synthesis of minerals in berries as a result of

Table 4. Content of macro-elements in black current berries during an eight-year period. ^a

Cultivar/	K	P	Na	Ca	Mg
Year	$(mg\ 100\ g^{-1})$	$(mg\ 100\ g^{-1})$	$(mg 100 g^{-1})$	$(mg 100 g^{-1})$	$(mg\ 100\ g^{-1})$
'Ben Lomond'	338.31±3.13 a	85.69±3.03 c	22.85±0.73 c	27.91±0.49 c	28.40±1.01 a
'Titania'	316.82±2.61 c	87.75±3.57 b	24.39±0.76 b	30.06±0.57 b	25.31±0.96 b
'Čačanska Crna'	325.04±3.07 b	96.42±4.37 a	29.87±0.95 a	35.18±0.61 a	22.69±0.93 c
2012	352.78±2.77 a	79.70±1.27 f	33.19±0.90 a	35.55±0.55 a	30.78±0.54 a
2013	327.76±1.33 e	89.34±1.50 d	23.12±0.57 e	28.01±0.23 f	24.95±0.23 e
2014	307.25±1.54 f	97.96±2.63 a	19.62±0.40 f	31.88±0.37 c	27.16±0.37 c
2015	328.18±1.76 de	93.13±2.50 b	24.68±0.45 d	29.23±0.28 e	14.02±0.13 f
2016	305.79±1.41 g	90.15±2.19 d	24.89±0.25 d	30.70±0.34 d	28.37±0.43 b
2017	330.37±2.06 c	88.34±1.49 e	26.88±0.63 c	31.01±0.38 cd	26.94±0.33 cd
2018	329.33±1.98 cd	89.67±1.54 d	28.57±0.81 b	33.23±0.50 b	26.53±0.32 d
2019	332.29±2.34 b	91.31±2.35 c	24.63±0.37 d	28.39±0.26 f	25.04±0.24 e
ANOVA					
Cultivar (A)	**	**	**	**	**
Year (B)	**	**	**	**	**
A×B	**	**	**	**	**

 $[^]a$ (a-g) Mean values followed by a different lower-case letter in each column were significantly different at P \leq 0.05 (LSD test).

Table 5. Contents of microelements in black currant berries during an eight-year period. ^a

Cultivar/	Cu	Zn	Fe
Year	$(mg\ 100\ g^{-1})$	$(mg\ 100\ g^{-1})$	$(mg\ 100\ g^{-1})$
'Ben Lomond'	0.536±0.07 a	0.341±0.05 a	5.31±0.33 c
'Titania'	0.472±0.11 c	0.326±0.04 b	6.09±0.39 a
'Čačanska Crna'	0.517±0.08 b	0.308 ± 0.06 c	5.67±0.36 b
2012	0.681±0.07 a	0.373±0.07 a	3.64±0.08 e 5.03±0.14
2013	0.464±0.03 d	0.279±0.02 c	d
2014	$0.508\pm0.04 c$	$0.365\pm0.07~a$	9.77±0.28 a 4.95±0.11
2015	0.415±0.02 e	0.261±0.04 c	d
2016	0.587±0.06 b	0.370±0.07 a	6.28±0.22 b 5.16±0.16
2017	0.513±0.05 c	0.308±0.05 b	cd
2018	0.501±0.03 c	0.325±0.06 b	5.64±0.18 c 5.02±0.12
2019	0.398±0.01 e	0.317±0.05 b	d
ANOVA			
Cultivar (A)	**	**	**
Year (B)	**	**	**
$A \times B$	**	**	**

^a (a-g) Mean values followed by a different lower-case letter in each column were significantly different at $P \le 0.05$ (LSD test).

higher temperatures during harvest season. The results are in agreement with the

findings of Woolf et al. (1999), who found that avocado fruits had higher mineral accumulation (Ca, Mg and P) at a higher temperature, which may be related to water flow throughout the fruit. According to Stewart and Ahmed (2020), changes in temperature and precipitation affect the content of micronutrients in fruits based on geographical area. Contrary to our results,

Shivashankara *et al.* (2013) observed that higher temperatures and deficit in irrigation decrease the mineral content in fruit.

Principal Component Analysis (PCA) was used to the complete data set (basic chemical properties, primary metabolites, content of macro and microelements) to determine the most important variables that explained the correlations among cultivar/year combinations and to identify group patterns (Table 6). The five main components



Table 6. Loadings of the variables in PCA.

Variable	PC1	PC2	PC3	PC4	PC5
Soluble solids	0.181	0.470	-0.311	-0.445	0.452
Total sugars	0.290	0.419	0.506	0.527	-0.013
Invert sugars	0.422	0.211	0.572	0.260	0.396
Total acids	0.899*	-0.012	-0.281	-0.044	-0.067
pН	0.181	0.582	-0.129	-0.672	-0.270
Proteins	-0.342	0.625	0.192	0.200	0.444
Fructose	0.822*	-0.134	0.360	-0.101	0.039
Glucose	0.478	-0.390	0.665	-0.052	0.365
Sucrose	0.439	0.642	-0.014	-0.042	0.556
Citric acid	0.616	0.077	0.490	0.053	-0.119
Malic acid	0.674	-0.043	0.400	-0.494	0.146
Ascorbic acid	0.582	-0.289	0.055	0.142	-0.506
K	-0.648	0.641	0.230	-0.128	-0.002
P	0.790*	0.230	-0.227	0.231	0.081
Na	-0.863*	0.322	0.078	-0.202	-0.016
Ca	-0.746*	-0.249	0.138	0.042	0.382
Mg	-0.391	-0.561	0.538	-0.367	-0.005
Fe	0.731*	0.172	0.307	-0.486	0.024
Zn	-0.365	-0.700*	0.190	-0.004	-0.057
Cu	-0.637	-0.435	0.302	-0.306	-0.010
Eigenvalue	7.093	3.500	2.518	1.897	1.529
Variance (%)	35.47	17.50	12.59	9.48	7.64
Cumulative (%)	35.47	52.97	65.56	75.05	82.69

^{*} Loadings higher than 0.70.

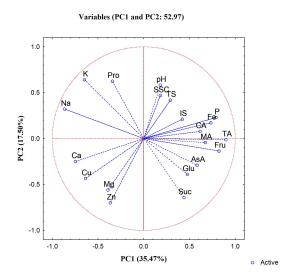
accounted for 35.47, 17.50, 12.59, 9.48, and 7.64% of the total variations among black currant cultivars based on 20 chemical traits during the eight-year period. The first PCscore was mainly dominated by total acids, fructose and minerals P and Fe in the positive direction, and minerals Na and Ca in the negative direction. Also, PC1 presented high loading, over 0.60 of absolute value, for citric and malic acids at the positive site, and minerals K and Cu at the negative site. The second PC-score (over 0.60 of absolute value) performed to high contribution for proteins, sucrose mineral K in the positive direction, and mineral Zn in the negative direction. PC3 was positively correlated with glucose, while PC4 was negatively correlated with pH value. Scatterplot of chemical properties in three black currant cultivars over an eightyear is presented in Figure 2. PCA analysis demonstrated strong relations between the year and fruit quality. Years were well discriminated forming three

clusters. The first group, composed of all three cultivars in 2014, 2015, and 2019, was represented in the positive part of PC1, with a high level of individual invert sugars, total acids, organic acids, ascorbic acids and minerals P and Fe.

Higher levels of soluble solids, total and invert sugars, proteins and pH values were recorded in 2013, 2016, and 2018. Samples from the third group showed the lowest scores in 2012 for all tested parameters, except for the content of minerals that had the highest values.

CONCLUSIONS

The results of the present research revealed that seasonal changes in temperature and precipitation during berry formation and ripening have an important effect on plant metabolism, and promote the synthesis of different primary metabolites in the berries, thus positively affecting the



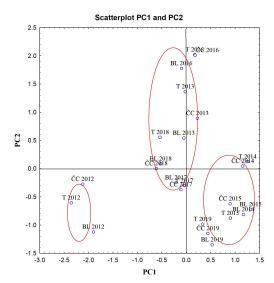


Figure 2. Scatterplot for chemical analyses in black currant cultivars (A). Abbreviations used: TS- Total Sugars; IS- Invert Sugars; TA- Total Acids; Fru- Fructose; Glu- Glucose; Suc- Sucrose; CA- Citric Acid; MA-Malic Acid; AsA- Ascorbic Acid; pH- Fruit pH; Pro- Proteins; Minerals- K, P, Na, Ca, Mg, Fe, Zn and Cu. (B) Principal Component Analysis (PCA) received by analysis of three black currant cultivars during eight experimental years.

quality and commercial value of the fruit. PCA confirmed the existence of a positive correlation between most of the examined parameters of berry quality and low temperatures with higher rainfall amounts, as well as a negative correlation between the mentioned parameters and a high average temperature followed by drought.

This study also showed wide variations in the chemical properties of the cultivars examined, which clearly indicates that the differences in cultivars play an important role in determining fruit composition and give a unique perspective for further work on breeding programs. The tested cultivars 'Ben Lomond' and 'Čačanska Crna' can be recommended for widely growing in similar environmental conditions due to established good quality of the fruit. In general, the results may assist in the selection of cultivars as well as in the selection of climatic conditions (i.e. temperature and precipitation during the berry-ripening period), leading to fruits with enhanced taste and potential beneficial health-related properties.

ACKNOWLEDGEMENTS

This study was supported by the Ministry of Education, Science and Technological Development of the Republic of Serbia, Contract No. 451-03-68/2022-14/200215.

REFERENCES

- Anttonen, M. J., Hoppula, K. I., Nestby, R., Verheul, M. J. and Karjalainen, R. O. 2006. Influence of Fertilization, Mulch Color, Early Forcing, Fruit Order, Planting Date, Shading, Growing Environment, and Genotype on the Contents of Selected Phenolics in Strawberry (Fragaria × ananassa Duch.) Fruits. J. Agric. Food Chem., 54: 2614– 2620.
- Boccorh, R. K., Paterson, A. and Piggott,
 J. R. 1998. Factors Influencing Quantities



- of Sugars and Organic Acids in Blackcurrant Concentrates. *LWT-Food Sci. Technol.*, **206**: 273–278.
- Brennan, R. M. 1996. Currants and Gooseberries. In: "Fruit Breeding, Vol. II: Vine and Small Fruits Crops", (Eds.): Janick, J. and Moore, J. N. John Wiley and Sons, Inc, New York, PP. 191–295.
- Colaric, M., Veberic, R., Stampar, F. and Hudina, M. 2005. Evaluation of Peach and Nectarine Fruit Quality and Correlations between Sensory and Chemical Attributes. J. Sci. Food Agric., 85: 2611–2616.
- Davik, J., Bakken, A. K., Holte, K. and Blomhoff, R. 2006. Effects of Genotype and Environment on Total Anti-Oxidant Capacity and the Content of Sugars and Acids in Strawberries (*Fragaria* × ananassa Duch.). J. Hortic. Sci. Biotechnol., 81: 1057–1063.
- Egan, H., Kirk, R. and Sawyer, R. 1981.
 The Luff Schoorl Method. Sugars and Preserves. In: "Pearson's Chemical Analysis of Foods". 8th Edition, Longman Scientific and Technical, Harlow, UK, PP. 151–153.
- Gorinstein, S., Zachwieja, Z., Folta, M., Barton, H., Piotrowicz, J., Zemser, M., Weisz, M., Trakhtenberg, S. and Màrtín-Belloso, O. 2001. Comparative Contents of Dietary Fiber, Total Phenolics, and Minerals in Persimmons and Apples. J. Agric. Food Chem., 49: 952–957.
- Hegedűs, A., Balogh, E., Engel, R., Sipos, B. Z., Papp, J., Blázovics, A. and Stefanovits-Bányai, E. 2008. Comparative Nutrient Element and Antioxidant Characterization of Berry Fruit Species and Cultivars Grown in Hungary. *Hortic.* Sci., 43: 1711–1715.
- Jakopic, J., Zupan, A., Schmitzer, V., Štampar, F. and Veberič R. 2016. Sugar and Phenolics Level Dependent on the Position of Apple Fruitlet in the Cluster. Sci. Hortic. 201: 362–369.
- Kaldmae, H., Kikas, A., Arus, L. and Libek, A. 2013. Genotype and Microclimate Conditions Influence Ripening Pattern and Quality of Blackcurrant (Ribes nigrum L.) Fruit. Zemdirbyste-Agric., 2: 164–174.
- Kafkas, E., Kosar, M., Paydas, S., Kafkas,
 and Baser, K. H. C. 2006. Quality
 Characteristics of Strawberry Genotypes

- at Different Maturation Stages. Food Chem., **100:** 1229–1236.
- Lister, E. C., Wilson, E. P., Sutton, H. K. and Morrison, C. S. 2002. Understanding the Health Benefits of Blackcurrants. *Acta Hortic.*, 585: 443–449.
- Lefevre, I., Ziebel, J., Guignard, C., Sorokin, A., Tikhonova, O., Dolganova, N., Hoffmann, L., Eyzaguirre, P. and Hausman, J. F. 2011. Evaluation and Comparison of Nutritional Quality and Bioactive Compounds of Berry Fruits from Lonicera caerulea, Ribes L. Species and Ribes ideaus Grown in Russia. J. Berry Res., 3: 159–167.
- 14. Moretti, C. L., Mattos, M. L., Calbo, G. A. and Sargent, A. S. 2010. Climate Changes and Potential Impacts on Postharvest Quality of Fruit and Vegetable Crops: A Review. Food Res. Inter., 43: 1824–1832.
- Milivojević, J., Maksimović, V. and Nikolić, M. 2009. Sugar and Organic Acids Profile in the Fruits of Black and Red Currant Cultivars. *J. Agric. Sci.*, 54: 105–117.
- Mikulic-Petkovsek, M., Slatnar, A., Stampar, F., and Veberic, R. 2012. HPLC-MSn Identification and Quantification of Flavonol Glycosides in 28 Wild and Cultivated Berry Species. Food Chem., 135: 2138–2146.
- Nikolić, M. and Milivojević, J. 2010.
 Small Fruit Crops. Production Technology. Scientific Pomological Society of Serbia.
- Paunović, S.M., Masković, P. and Milinković, M. 2020. Determination of Primary Metabolites, Vitamins and Minerals in Black Mulberry (*Morus nigra*) Berries Depending on Altitude. Erwerbs-Obst., 62: 355–360.
- 19. Perkins-Veazie, P. and Collins, K. J. 2001. Contribution of Nonvolatile Phytochemicals to Nutrition and Flavor. *HortTchnol.*, **11:** 539–546.
- Poudel, P. R., Mochioka, R., Beppu, K., Kataoka, I. 2009. Influence of Temperature on Berry Composition of Interspecific Hybrid Wine Grape 'Kadainou R-1' (Vitis ficifolia var. ganebu × V. vinifera 'Muscat of Alexandria'). J. Jpn. Soc. Hortic. Sci., 78: 169–174.
- 21. Raudsepp, P., Kaldmae, H., Kikas, A., Libek, A. V. and Pussa, T. 2010.

- Nutritional Quality of Berries and Bioactive Compounds in the Leaves of Black Currant (*Ribes nigrum* L.) Cultivars Evaluated in Estonia. *J. Berry Res.*, 1: 53–59.
- Rubinskiene, M., Viskelis, P., Jasutiene, I., Duchovskis, P. and Bobinas, C. 2006. Changes in Biologically Active Constituents during Ripening in Black Currants. J. Fruit Ornam. Plant Res., 14: 237–246.
- Shivashankara, K. S., Rao, N. K. S. and Geetha, G. A. 2013. Impact of Climate Change on Fruit and Vegetable Quality. In: "Climate-Resilient Horticulture: Adaptation and Mitigation Strategies", (Eds.): Singh, H., Rao, N. and Shivashankar, K. Springer, India, PP. 237–244.
- Sim, I., Suh, D. H., Singh, D., Do, S. G., Moon, K. H., Lee, J. H., Ku, K. M. and Lee, C. H. 2017. Unraveling Metabolic Variation for Blueberry and Chokeberry Cultivars Harvested from Different Geo-Climatic Regions in Korea. J. Agric. Food Chem., 65: 9031–9040.
- 25. Stewart, L. A. and Ahmed, S. 2020. Effects of Climate Change on Fruit Nutrition. In: "Fruit Crops, Diagnosis and Management of Nutrient Constraints". PP. 77–93.
- Sturm, K., Koron, D. and Stampar, F. 2003. The Composition of Fruit of Different Strawberries Varieties Depending on Maturity Stage. Food Chem., 83: 417–422.
- Tiwari, U. and Cummins, E. 2013.
 Factors Influencing Levels of Phytochemicals in Selected Fruit and Vegetables during Pre-and Post-Harvest Food Processing Operations. Food Res. Inter., 50: 497–506.
- Uleberg, E., Rohloff, J., Jaakola, L., Trôst, K., Junttila, O., Haggman, H., Martinussen, I. 2012. Effects of

- Temperature and Photoperiod on Yield and Chemical Composition of Northern and Southern Clones of Bilberry (*Vaccinium myrtillus* L.). *J. Agric. Food Chem.*, **60:** 10406–10414.
- Vagiri, M., Ekholm, A., Oberg, E., Johansson, E., Andersson, C. S. and Rumpunen, K. 2013. Phenols and Ascorbic Acid in Black Currants (ribes nigrum L.): Variation Due to Genotype, Location, and Year. J. Agric. Food Chem., 61: 9298–9306.
- Walker, P. G., Viola, R., Woodhead, M., Jorgensen, L., Gordon, S. L., Brennan, R. M. and Hancock, R. D. 2010. Ascorbic Acid Content of Black Currant Fruit Is Influenced by Both Genetic and Environmental Factors. Func. Plant Sci. Biotechol., 4: 40–52.
- 31. Watson, R., Wright, C. J., Mcburney, T., Taylor, A. J. and Linforth, R. S. T. 2002. Influence of Harvest Date and Light Integral on the Development of Strawberry Flavor Compounds. *J. Exp. Bot.*, **53**: 2121–2129.
- 32. Woznicki, L. T., Sønsteby, A., Aaby, K., Martinsen, K. B., Heide M. O., Wold, A. B. and Remberg, F. S. 2017. Ascorbate Pool, Sugars and Organic Acids in Black Currant (*Ribes nigrum* L.) Berries are Strongly Influenced by Genotype and Post-Flowering Temperature. *J. Sci. Food Agric.*, **97**: 1302–1309.
- 33. Woolf, A. B., Ferguson, I. B., Requejo-Tapia, L. C., Boyd, L., Laing, W. A. and White, A. 1999. 'Impact of Sun Exposure on Harvest Quality of 'Hass' Avocado Fruit. *Revista Chaingo Ser. Hortic.*, 5: 352–358.
- Zheng, J., Yang, B., Tuomasjukka, S., Ou, S. and Kallio, H. 2009. Effects of Latitude and Weather Conditions on Contents of Sugars, Fruit Acids and Ascorbic Acid in Black Currant (Ribes nigrum L.) Juice. J. Agric. Food Chem., 57: 2977–2987.



تغییرات فصلی در کیفیت میوه کشمش سیاه (Black Currant)

س. م. پاونوویچ، پ. ماسکوویچ، م. میلیکوویچ،ژ. کاراکلاجیچ -استاجیچ، ج. تومیک، و ب. ریلاک

چکیده

برای بررسی تأثیر تغییرات آب و هوایی (دمای هوا و بارش) بر کیفیت غذایی میوههای سه رقم کشمش سیاه به نامهای (Eitania) (Een Lomond) و (Cačanska Crna) و (Titania) (Een Lomond) انتهای در حالی که اسید اسکوربیک و برای تعیین قندها و اسیدهای آلی استخراج شده از کشمش ها HPLC استفاده شد، در حالی که اسید اسکوربیک و مواد معدنی به وسیله اسپکتروفتومتری ارزیابی شد. نتایج نشان داد که مشخصات شیمیایی کشمش سیاه در بین ارقام متفاوت است. "Ben Lomond" و "Čačanska Crna" و یژگی های شیمیایی عالی کشمش ها را به نمایش گذاشتند، به ویژه از نظر محتوای قند و زیاد بودن اسیدهای آلی، اما "Čačanska Crna" به دلیل بالاترین مقادیر اسید اسکوربیک خود برجسته بود. همچنین، تغییرات فصلی ناشی از دما و بارش بر بیوستز متابولیتهای اولیه در کشمشها تأثیر گذاشت. بارش بیشتر و دماهای پایین تر در طول تشکیل و رسیدن کشمشها باعث تجمع اسیدهای آلی و اسید اسکوربیک و همچنین مواد معدنی P و F شد. برعکس، دماهای متوسط و مقادیر بارندگی باعث افزایش سنتز مواد افزایش میدهند. تجزیه و تحلیل PCA همبستگی بین برهمکنشهای رقم اسال و الگوهای گروهی را نشان داد. بر پایه نتایج ، خواص شیمیایی کشمش سیاه نه تنها به استعداد ژنتیکی رقم بستگی دارد، بلکه به شرایط اقلیمی مانند دمای هوا و بارش نیز وابسته است و تأثیر مهمی بر متابولیسم عناصر غذایی در گیاهان دارد و باعث بیوستز و تجمع متابولیتهای و بارش نیز وابسته است و تأثیر مهمی بر متابولیسم عناصر غذایی در گیاهان دارد و باعث بیوستز و تجمع متابولیتهای اولیه در کشمشها می شود.