Yield Gap, Risk Attitude, and Poverty Status of Aman Rice Producers in Climate-Vulnerable Coastal Areas of Bangladesh

S. Sultana¹, M. E. Hossain¹, M. A. Khan¹*, M. M. H. Prodhan¹, S. M. Saha²

ABSTRACT

Farmers of the coastal region in Bangladesh are vulnerable to various climatic hazards that affect agricultural productivity and livelihoods. This study investigated the yield gap, risk attitude, and poverty status of Aman rice farmers and also assessed the relationship among them in the climate-vulnerable southern coastal areas of Bangladesh. This study selected 125 Aman rice farmers using a simple random sampling technique to estimate three types of yield gaps. Risk attitude was calculated using the safety-first model, and the Foster-Greer-Thorbecke model was employed to estimate poverty status. Results revealed a significant amount of yield gaps in Aman rice production, while farmers had opportunities to increase their production through the optimal use and scientific management of inputs. The yield gaps are reflected in the farmers' risk aversion attitude, with the majority of farmers being highly risk-averse. The study also revealed that half of the sampled farmers were poor, with a poverty gap of 15%. However, an increased number of non-poor was revealed due to a reduction both in yield gaps and farmers' riskaversion attitudes. Therefore, the study suggests limiting the yield gap to manage farmers' risk-aversion attitudes, which would also facilitate improving their poverty situation.

Keywords: Climate-vulnerable areas, Foster–Greer–Thorbecke model, Livelihood, Risk aversion, Safety-first model.

INTRODUCTION

South Asia is under serious threat from rising sea levels, soil erosion, saline water intrusion, etc., because of its diversified climatic zones and physical landscape (Hasnat et al., 2018). Along with other South Asian countries, the agricultural sector of Bangladesh is affected by climate change. In particular, extreme temperatures, salinity intrusion, drought, etc. responsible for declining crop yields in Bangladesh (Biswas, 2013). intrusion is a severe threat for agriculture in coastal areas, which in Bangladesh equates to 710 km, covering 32% of the country and accommodating nearly one-third

Bangladesh's total population (Ahmad, 2019). However, average soil salinity level rises from 8.21 dSm⁻¹ to 22.6 dSm⁻¹in recent years (Basu and Roy, 2018), and one million hectares of agricultural land are affected by salinity intrusion in the coastal areas of Bangladesh (SRDI, 2010). Other climatic events, such as cyclones and floods, significantly reduce the coastal areas' rice yield in every year (Basak, 2012).

Among the various agricultural crops, Aman (wet season) rice is the main crop for small (0.21 to 1.0 ha) and marginal (< 0.2 ha) farmers in coastal areas, usually using traditional local rice varieties, which are vulnerable to salinity and have low yields (Shelley, 2016). Farmers, therefore, are

¹ Department of Agricultural Finance and Banking, Bangladesh Agricultural University, Mymensingh-2202, Bangladesh.

² Department of Agricultural Finance, Cooperatives and Banking, Khulna Agricultural University, Khulna-9100, Bangladesh.

^{*}Corresponding author; e-mail: azkhan13@bau.edu.bd



forced to cultivate salt-tolerant varieties of Aman rice to ensure their earnings and livelihood. However, salt-tolerant varieties of Aman rice cannot provide the expected yield because they are prone to water stresses at the reproductive or ripening stage (Biswas, 2014). Heavy rainfall and floods also cause crop damage at the seedling stage and delay planting (Shelley, 2016). Ultimately, adverse climatic conditions hinder farmers' expected rice production, creating a yield gap (contrasts between the modeled potential attainable crop yields under high-input and advanced management assumptions and the actual yields). Yield gaps also occur because coastal farmers are not adopting the best available production technologies, such as, setting up desalting plants, and improving the drainage system in their fields (Laborte et al., 2012).

Similarly, farmers' crop yields and income are dependent on various exogenous factors, such as weather conditions and price fluctuations; hence, risk is ubiquitous in the context of farming decisions (Menapace et al., 2012). Poor people are usually risk-averse, and they are unwilling to invest in the acquisition of modern assets because it involves taking risks (Mukasa, 2018). In such cases, farmers often prioritize investments such as hiring labor or ox-plowing rather than purchasing mechanized equipment or improved seeds to intensify production (Tittonell and Giller, 2013). On the other hand, the coastal population is relatively impoverished, and the production of Aman rice in coastal areas has decreased by approximately 15% due to climate change over the last ten years (Al-Amin et al., 2017; Roy et al., 2019). Moreover, due to the lower yield, farmers cannot obtain sufficient output to sell; consequently, their benefit from rice production is diminished, which creates a lack of confidence. Being risk-averse, farmers do not want to change fertilizer doses or adopt new production practices or new varieties in case this leads to production loss, which would lead them into the poverty situation. In Bangladesh, higher rice productivity largely depends on the expansion of hybrid and salinetolerable variety of seeds, improved management, and the timely supply of inputs (Islam *et al.*, 2017). However, the extent to which productivity leads to increased income and reduced poverty depends on efficiency in production and decreasing the yield gap. Poverty is also a factor that makes farmers less likely to take risks (Yusuf *et al.*, 2015), which increases the yield gap. Therefore, both high risk-aversion attitudes and higher yield gaps contribute to poverty.

To increase production, more areas under cultivation are required; attention must be focused on decreasing the yield gap (Mondal, 2011) and increasing efficiency (Laborte et al., 2012). In recent years, crop yield gaps have been evaluated extensively worldwide (e.g. Grassini et al., 2015; Van Oort et al., 2015; Marin et al., 2016; Guilpart et al., 2017). In this context, Roy et al. (2019) conducted a study focusing on the yield gap and inefficiency among Aman rice farmers in coastal areas. Further, some studies have been conducted on Aman rice cultivation in Bangladesh (Mamun et al., 2015; Zakaria et al., 2014). However, studies on Aman rice in the climate-vulnerable coastal areas Bangladesh focusing on the yield gap, risk attitude, and poverty are rare.

Therefore, this study contributes to the literature by examining the yield gap and the efficiency of Aman rice producers, which are linked to both the attitude toward risk and the poverty status. The findings can facilitate policy development by exploring the relationship among risk attitude, yield gap, and poverty, in order to develop a rational strategy for alleviating poverty in the study area and other similar regions.

MATERIALS AND METHODS

Study Area and Data Collection

Two stages of sampling procedure were used to select the Aman rice producers. First, the Dacope *Upazila* (a sub-district of the Khulna district) was selected purposively; it is located in the southern coastal area of Bangladesh (Figure 1). With

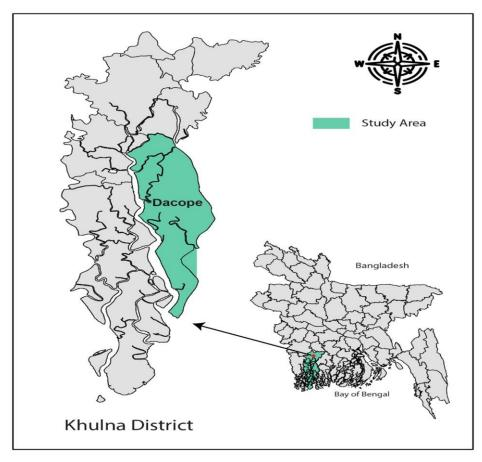


Figure 1. Map of the study area.

28,557 ha of land area, Dacope Upazila has a predominantly single T. Aman cropping pattern, with a cropping intensity of only 114% (Rashid et al., 2017) where total area under the rice cultivation is 10.5 million ha and cropping intensity is 190 in Bangladesh (BBS, 2018). Second, information on Aman rice producers was collected from the Italicize Agricultural Officer (UAO), and a total of 125 Aman rice farmers were selected using a simple random sampling technique. The farmers were chosen based on various criteria, namely, having cultivated Aman rice in the previous year, having agricultural land near the coastal belt where saline water may intrude, and having at least ten years' experience (in farming relation understanding climate change). The sample size was estimated in accordance with the

Slovin's formula (AsaduzzAman *et al.*, 2017):

$$n = \frac{N}{1 + Ne^2} = \frac{645}{1 + 645 * (0.08)^2} = 125.78 (125)$$

farmers)

Where, n is the sample size, N is the total number of farmers in the study area who met the mentioned criteria, and e is a margin of error (8%). Data were collected by directly interviewing sample farmers, through a well-developed interview schedule, from August to October in 2018. The interview schedule was pre-tested with ten farmers in the study area in order to improve, rearrange, and modify the interview schedule in the light of the practical examinations. Before collecting the data, each respondent was briefed regarding the purpose of the study. Secondary data were



also obtained from the Bangladesh Rice Research Institute (BRRI).

Analytical Techniques

Yield gap measurement

Three types of yield gaps, namely, modeled yield gap (YG_M) , highest recorded yield gap (YG_R) , and experimental yield gap (YG_E) were estimated as follows:

YG_M= Modeled yield potential-Average farmers' yield (1)
YG_R= Highest recorded yield-Average farmers' yield (2)
YG_E = Experimental yield-Average farmers' yield (3)

The model-based yield represents the highest potential yield attained by farmers through favorable combinations of soil, climate, and crop management in selected locations (Meng et al., 2013). The highest recorded yield is the yield achieved by farmers at the selected locations under the most favorable ecological conditions with extensive inputs, regardless of the economic cost and environmental risk (Chen et al., 2012). The experimental yield is the yield of a demonstration site published in the literature. The highest yield was calculated taking the average yield of the five most productive farmers from data to avoid the outlier problem. The experimental yield of Aman production was collected from the BRRI website: 5.50 ton/ha for the BBRI dhan-23 variety (BRRI, 2017). The farmer's average yield was determined by dividing the total yield by the total number of sample farmers. The stochastic frontier model was employed to estimate the potential yield for calculating the modeled yield gap. After model validation, the stochastic (Aigner et al., 1977; Meeusen and van den Broeck, 1977) production function, with the flexible functional form, was used, specified as follows:

$$\ln Y = \ln \alpha + \beta_1 \ln X_1 + \beta_2 \ln X_2 + \beta_3 \ln X_3 + \dots + \beta_i \ln X_i + V_i - U_i$$
 (4)

Where, Y= Yield of Aman rice (kg ha⁻¹), X_1 = Seed (kg ha⁻¹), X_2 = Urea (kg ha⁻¹), X_3 = TSP (kg ha⁻¹), X_4 = MoP (kg ha⁻¹), X_5 = Insecticides (kg ha⁻¹), X_6 = Labor (man-days ha⁻¹), and $V_i - U_i$ = The disturbance term. The technical inefficiency effect model is defined as:

$$U_{i} = \delta_{0} + \delta_{1}Z_{1} + \delta_{2}Z_{2} + \delta_{3}Z_{3} + \delta_{4}Z_{4} + \delta_{5}Z_{5} + W_{i}$$
(5)

Where, U_i = Inefficiency, δ = Parameter, Z_1 = Experience, Z_2 = Access to training, Z_3 = Access to credit, Z_4 = Access to extension services, and Z_5 = Number of earnings family members.

Risk attitude measurement

The risk attitude of Aman rice farmers was determined by employing the Safety-First model (Roy, 1952) of risk measurement, where the risk parameter was calculated as follows:

$$K(s) = \frac{1}{\theta} \left(1 - \frac{P_i X_i}{P f_i \mu_y} \right) \tag{6}$$

Where, K(s)= Risk parameter, θ = Coefficient of variation of yield, P_i = Factor price [fertilizer (NPK)], X_i = Amount of fertilizer (NPK), μ_y = Mean yield, f_i = Elasticity of production of major input (NPK), and P= Price of Aman rice.

The farmers were classified into four groups based on risk parameter K. A farmer was considered to be risk-preferring if K < 0, low risk-averse if $0 \le K < 0.4$, intermediate risk-averse if $0.4 \le K \le 1.2$, and high risk-averse if $1.2 \le K \le 2$ (Moscardi and de Janvry, 1977).

Poverty measurement

The income poverty level was estimated using the Foster-Greer-Thorbecke (FGT) (1984) model specified as;

$$P_{\alpha} = \frac{1}{n} \sum_{i=1}^{q} \left(1 - \frac{Y_i}{Z} \right)^{\alpha}$$
 (7)
Where, $P = \text{Poverty index}, \quad \alpha = \text{Non-}$

Where, P = Poverty index, $\alpha = \text{Non-negative parameter}$ (which takes the value 0, 1, or 2, indicating head-count ratio, poverty gap, or poverty severity), n = Total number

of farmers, q= Number of poor farmers, z= Poverty line relevant to a given income, and Y_i = Per capita income. The poverty line (z) for Bangladesh of US \$1.90 per adult per day was considered to measure poverty according to World Bank (2017). When α is 0, the equation is considered to show the incidence of poverty or head-count ratio, which is specified as:

$$P_{\alpha} = \frac{q}{n} \tag{8}$$

The head-count index indicates the proportion of poor farmers. When α takes the value of 1, then the equation will be:

the value of 1, then the equation will be:
$$P_1 = \frac{1}{n} \sum_{i=1}^{q} \left(1 - \frac{Y_i}{Z} \right)^1, P_2 = \frac{1}{n} \sum_{i=1}^{q} \left(1 - \frac{Y_i}{Z} \right)^2$$
(9)

The Gini coefficient (Gini, 1921) was estimated to see whether the income of farmers was equally distributed or not.

To show the relationship between poverty, yield gap, and risk attitude for Aman rice farmers, polynomial regression was employed. Further, the empirical relationship between poverty, yield gap, and risk attitude, a logit model was used:

$$\ln\left(\frac{P}{1-P}\right) = Z = \alpha + \beta_1 X_1 + \beta_2 X_2 + \mu_i$$
(10)

Where, Z= The probability which measures the total contribution of the independent variables in the model and the dependent variable (poverty status), known as logit, Y= Poverty status of farmers [apart from different dimensions of poverty, if Y=0 the person is poor; if Y=1 the person is non-poor according to the World Bank (2017)poverty line (income US \$1.90/day/person)], X_I = Attitude of farmers towards risk, and X_2 = Yield gap of rice production.

RESULTS

Yield Gap of Aman Rice Production

To determine the yield gap, farmers' average yield was calculated as 3.57 ton ha⁻¹, while the highest yield among sample farmers was recorded as 4.94 ton ha⁻¹, and the modeled yield was estimated at 4.67 ton ha⁻¹. The modeled yield gap, highest recorded yield gap, and experimental yield gap were estimated as 1.09, 1.3, and 1.93 ton ha⁻¹, respectively (Table 1). Among the three types of yield gap, the experimental yield gap was the highest.

There are many causes of yield loss, such as climate hazards, low quality of inputs, and inefficient use of inputs. However, farmers can control only the latter through the optimal use of inputs. Therefore, farmers' technical efficiency was estimated to see how much production could be increased through the existing level of inputs used. To estimate the efficiency level, Aman rice production was explained using several variables, namely, labor, seed, urea, TSP, MOP, and insecticides. The estimated parameters following the maximum likelihood estimation method of the Cobb-Douglas stochastic production frontier are presented in Table 2. The results reveal that labor, seed, urea, and insecticides have a significant effect on production volume; the greater the application of labor, seed, urea, and insecticides, the greater volume of production.

Table 2 also presents the inefficiency results, which show the contribution of socioeconomic variables to the technical inefficiency of Aman rice production. The inefficiency function is explained by five

Table 1. Yield gaps of Aman rice production in the study area.

Yield type	Yield (ton ha ⁻¹)	Average yield (ton ha ⁻¹)	Yield gap (ton ha ⁻¹)
Modeled potential yield (Y _M)	4.07	3.57	0.50
Highest Recorded yield (Y _R)	4.94	3.57	1.37
Experimental yield (Y _E)	5.50	3.57	1.93

Note: 1 ha= 247 decimals.



Table 2. Maximum likelihood estimates for parameters of the Cobb–Douglas stochastic production function and the effect of technical inefficiency on Aman rice farmers.

Variable	Coefficients	Standard error
Intercept	3.173***	0.349
Labor	0.258***	0.043
Seed	0.098*	0.057
Urea	0.370***	0.056
TSP	-0.029	0.085
MoP	0.082	0.075
Insecticides	0.230***	0.050
Inefficiency model		
Intercept	0.196***	0.032
Experience	0.002	0.001
Access to training	-0.062*	0.037
Access to credit	-0.059*	0.034
Access to extension service	0.033	0.032
Earning members	0.007	0.023
Variance Parameter		
Sigma-square	0.011***	0.002
Gamma	0.999***	0.002
Mean efficiency	0.8448	

Note: *** and * denote significance at the 1 and 10% levels, respectively.

variables, namely, experience, access to training, access to credit, access to extension services, and number of earning family members. The results reveal that the farmers' access to training and credit has a statistically significant effect on technical inefficiency. That means, if farmers have received training and credit for Aman rice production, their efficiency would be increased, due to farmers learning about new technology and gained knowledge from training related to production and applied in the field. Farmers can also invest in the production process if credit is available to them. Further, the gamma (γ) parameter was significant, implying that inefficiency factors have a significant impact on rice production and inefficiency among the sample farmers. The overall mean efficiency was found to be 84.48%, implying that approximately 16% of yield gaps could be reduced through the optimal use of inputs.

Risk Attitude of Aman Rice Farmers

Risk-preferring farmers are inclined to change the major input doses or adopt new cultivation techniques or rice varieties. Low risk-averse farmers might decide to be riskpreferring or not, but they are unlikely to take risks. However, risk-averse farmers showed no risk-taking propensity, and their decisions in terms of taking risks were guided by their skeptical attitude concerning yield loss. Specifically, due to the loss of yield, their economic condition would be worsened and they may fall into the poverty trap to an event greater extent than before. Fertilizer was selected as a major input in calculating the coefficient of attitude towards risk because it is important for increasing yield, based on the agronomical perspective. Farmers first need to be certain of the appropriate amount of fertilizer to use in the field. The results show that 64.52 % and 27.42% of the selected farmers were high intermediate risk-averse, and respectively, implying that most farmers had no risk-bearing ability (Table 3). Only 1.61% of the farmers were found to be riskpreferring; willing to change the major input doses or adopt new cultivation techniques. Further, the results show that 6.45% of the farmers were low risk-averse, indicating that

Table 3. Distribution of farmers according to risk attitudes.

Risk attitudes of farmers	Frequency	Percentage	Cumulative percentage
Risk-preferring	2	1.61	1.61
Low risk-averse	8	6.45	8.06
Intermediate risk-averse	34	27.42	35.48
High risk-averse	80	64.52	100
Total	125 ^a	100	

^a Is the total sample size in the study.

Table 4. Poverty and inequality measurement of Aman rice farmers.

Parameter	Value	
The incidence of poverty or head-count ratio	0.51	
Poverty gap	0.15	
Gini coefficient	0.21	

only a small number of farmers were somewhat likely to take risks.

Poverty Status of Aman Rice Farmers

The yield gap and risk-taking propensity related to input use might have a substantial effect on the poverty status of Aman rice producers since they are highly dependent on rice production. The results indicate a head-count ratio of 0.51, implying that 51% of farmers in the study areas were living line (Table below the poverty Furthermore, the level of poverty or poverty gap was found to be 0.15, indicating that the mean income of the farmers fell 15% below the poverty line. The value of the Gini coefficient was 0.21, implying that there was approximately equal distribution of income among the sampled farmers.

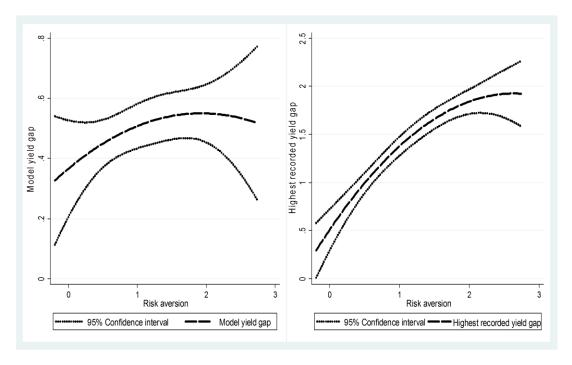
Relationship among Yield Gap, Risk Attitude, and Poverty

Relationships among yield gap, risk attitude, and poverty were examined in two ways: graphical presentation with polynomial regression line and logit model. Polynomial regression reveals the relationship between the yield gap and risk attitude.

Figure 2 illustrates the relationship of the three kinds of yield gap with the risk attitude of farmers, indicating that, with increasing risk aversion, the yield gaps significantly increase, meaning that, if the farmers are not willing to take risks, they subsequently obtain less yield. In coastal areas, farmers tend not to be interested in taking risks to explore the potential and highest level of production through improving technological practices and scientific input management. Thus, the potential and highest recorded yield gap increase in line with farmer's risk attitude.

The coefficients of both yield gap and risk attitude were negative but statistically significant at the 5% level, meaning both yield gap and risk attitude had a significant negative impact on the poverty status of Aman rice producers (Table 5). This implies that farmers who had more yield gap had less probability of being non-poor, that is yield gap and poverty were positively related. At the same time, if other factors remain the same, but farmers are more riskaverse, the probability of being non-poor decreases, that is the probability of being poor increases. This means, if the riskaversion attitude of farmers and yield gaps increase, poverty will also be increased. The yield gap should therefore be reduced, while farmers also need to be engaged in other types of income-generating activities as well as rice production in coastal areas.





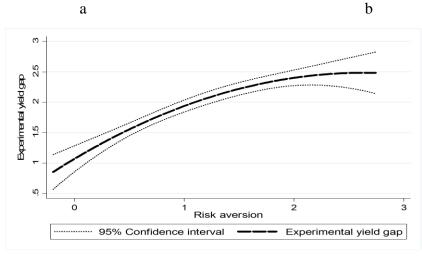


Figure 2. Relationship between (a) Modeled yield gap and risk aversion, (b) Highest recorded yield gap and risk aversion, and (c) Experimental yield gap and risk aversion.

c

Table 5. Effects of yield gap and risk attitudes on poverty.

Variable	Coefficient	Standard error
Intercept	2.139***	0.589
Yield gap	-0.002**	0.001
Risk attitude	-0.649**	0.316

Note: *** and ** denote significance at the 1 and 5% levels, respectively.

DISCUSSION

Yield gaps exist when farmers are producing less than the expected yield. The yield gap of Aman rice production was estimated higher because the coastal area is affected greatly by natural disasters. Roy et al. (2019) found similar results in another coastal district of Bangladesh named Satkhira. The difficulty lies in reducing the experimental gap because vield experimental yield is obtained only in good agronomic conditions and with proper doses of inputs. Soil and environmental conditions do not, however, always remain the same in all production areas. In contrast, the potential yield gap might be lessened if farmers are able to manage the inputs efficiently to attain the highest possible efficiency level. However, the yield gap is rising in coastal areas because the potential yield of rice gets hampered due to the changing climate conditions such as the radiation, temperature, and precipitation during the growing season (Guo et al., 2019). Moreover, the phenology of rice is very sensitive to changes in climatic parameters and farmer's force to change their plating date (Guo et al., 2021); consequently, actual yield of rice is decreasing in climate vulnerable coastal areas. To secure the maximum attainable yield, farmers in the study area may augment the usage of labor, urea, and insecticides to boost Aman rice production with existing technology since they have a significant positive effect. The results show that the per hectare productivity could be increased, on average, to 4.07 ton ha⁻¹ from 3.57 ton ha⁻¹ if farmers utilize their production input at the maximum efficiency level. This finding is supported by other studies such as Hasnain et al. (2015) and Khan et al. (2010), who found that Aman rice production could be increased by 10-14% in Bangladesh.

Farmers' yield gap and inefficiency in the use of inputs depend on their risk-taking propensity. The majority of farmers had no-

bearing ability; hence, their decisions in relation to taking risks were influenced by concerning yield loss, resulting in their condition worsening economic potentially finding themselves in a situation of indigence. A similar result was found by Aye and Oji (2007), who reported that only 0.83% of farmers were risk-preferring. However, the yield gap and risk attitude of the sampled farmers lead to the poverty situation, with almost half of the respondents living below the poverty line. This figure is far above the national level of 21.8% (BBS, 2018), due to small and marginal farmers in the coastal region relying on rice production, which is hampered both by salinity and natural disasters. Moreover, most coastal farmers are vulnerable to climate change and have fewer adoption capacities to salinity intrusion. If their agricultural land is severely flooded with saline water, the land cannot easily be re-used for agricultural purposes because of the non-availability of freshwater and irrigation facilities. Consequently, their production is hampered, which may lead to the increased incidence of poverty. Further, small farmers cannot easily switch from rice farming to, for example, commercial shrimp farming, which is more capital-intensive. The sampled coastal farmers remained poor because of less diversification of income activities, less profitable rice cultivation, the high cost of transformation from rice to more profitable shrimp production, lower production of crops due to saline water. There is, therefore, a need to transfer cash to poor people to enable them to lift themselves out of poverty.

Notably, poverty, farmer's attitude toward risk, and the yield gap in production may be interlinked. Due to poor living conditions, farmers cannot find the funds necessary to purchase inputs; they also suffer from a poor lifestyle and poor food. Consequently, they cannot acquire the required number of inputs, while simultaneously suffering from physical inefficiency. The ultimate result is inefficiency in rice production. This inefficiency causes the yield gap and



production losses. The loss of production affects farmers' attitudes towards accepting the risk of adopting new technology. Thus, the yield gap and farmers' attitude toward risk result in a monetary loss for farmers and a reduction in further risk-taking propensity, which hampers further production as well as negatively affecting their livelihood. Thus, a strong relationship among yield gap, farmers' attitude toward risk, and poverty is established. If a yield gap arises, then the farmer tends to become more risk-averse, and the yield gap causes poverty. The yield gap should be reduced and farmers also need in other types of incometo engage generating activities, along with rice production, the coastal in areas of Bangladesh.

CONCLUSIONS

Most farmers in the climate-vulnerable coastal region of Bangladesh are producing Aman rice as their staple food item, but rice production has been affected by various natural calamities. As a result, yield gaps may arise and farmers' risk aversion may increase. Therefore, this study tried to estimate the yield gap, risk attitude, and poverty status of Aman rice producers in the coastal region of Bangladesh. It is evident from the results that a substantial yield gap exists in the study area. However, the farmers could obtain greater yields if they could increase their efficiency level. Risk aversion and yield gap are significantly related to poverty. If a farmer is risk-averse and a yield gap exists in their production process, then the farmer is likely to fall into situation of poverty. Based on the findings for the measurement of risk attitude, it is clear that most farmers in coastal areas are risk-averse. Therefore, the risk attitude of farmers needs to be changed. As half of the sampled farmers are in poverty in the study area, an increase in production by reducing yield gaps and changing behavior in relation to risk can bring economic improvement to poor farmers' lives.

Finally, this paper suggests that the reduction of yield gaps can be achieved if farmers attempt to either follow trail-field rice cultivation techniques or those of farmers who obtain the best returns from Aman rice cultivation in coastal areas. Improvement in agronomic practices can also narrow all types of yield gaps. Emphasis should be given to developing new, high-yield, salt-tolerant rice varieties, and these should be disseminated among farmers in coastal areas. The relevant government offices and NGOs can prescribe the appropriate doses of fertilizer and insecticides, along with ensuring the regular supply of inputs at a subsidized price to coastal farmers.

Although the study comes up with interesting findings, like any study, there are some limitations, which pave the way for future research. Firstly, the study employed relatively conventional methods due to unavailability data, therefore, of advanced method such as machine learning and deep learning should be explored in the future analysis. However, rice phenology (planting date) should be considered for analyzing the yield gap since it can be affected by climate change. Secondly, this was a field-level study using face-to-face interviews; hence, the responses dependent on respondents' honesty and reliable recall. Thirdly, because of time and budget limitations, it was not possible to cover all coastal areas. Therefore, the study results cannot be generalized to all coastal areas of the country.

REFERENCES

- 1. Ahmad, H. 2019. Bangladesh Coastal Zone Management Status and Future Trends. *J Coast Zone Manag.*, **22**: 466.
- Aigner, D., Lovell, C. K. and Schmidt, P. 1977. Formulation and Estimation of Stochastic Frontier Production Function Models. J. Econom., 6(1): 21-37.
- 3. Al-Amin, A. K. M. A., Rahman, M. S. and Islam, A. H. M. S. 2017. Impact of Climate Change on Rice Productivity in

- Bangladesh: Evidence from Panel Data. Bangladesh Journal of Political Economics, 31(5): 393–408.
- AsaduzzAman, M., Salma, U., Ali, H., Hamid, M. A. and Miah, A. 2017. Problems and Prospects of Turkey (Meleagris gallopavo) Production in Bangladesh. Res. Agric. Livest. Fish., 4(2): 77-90.
- Aye, G. C. and Oji, K. O. 2007. Effect of Poverty on Risk Attitude of Farmers in Benue State, Nigeria. 12th Annual Conference on Econometric Modeling for Africa, Cape Town, South Africa, PP. 4-6.
- Bangladesh Rice Research Institute (BRRI) 2017. Varieties of Aman Rice. BRRI Released Rice Varieties, Info Service. Available at http://www.brri.gov.bd. [Accessed on 10 June 2019].
- 7. Basak, J. K., Ali, M. A., Biswas, J. K. and Islam, M. N. 2012. Assessment of the Effect of Climate Change on Boro Rice Yield and Yield Gap Using DSSAT Model. *Bangladesh Rice Journal*, **16(1)**: 67-75.
- Basu, S. and Roy, A. 2018. Economic Assessment of Mud Crab (Scylla Serrata) Culture as an Adaptation Strategy to Salinity Intrusion in Southwest Region of Bangladesh. *Int. J. Environ. Stud.*, 75(6): 891-902.
- BBS (Bangladesh Bureau of Statistics).
 2018. Statistical Yearbook of Bangladesh.
 Statistics and Information Division,
 Ministry of Planning, Government of the people's Republic of Bangladesh, Dhaka.
- Biswas, J. K. 2014. Growing Rice under Stress Environment. A Report from Director General of Bangladesh Rice Research Institute, Article Published in Daily Star 15 March, 2014.
- 11. Biswas, M. 2013. Climate change and Its Impacts on Bangladesh. *Plan. Decent. Aspired Dev.*, 86-95.
- 12. Chen, G. P., Gao, J. L., Zhao, M., Dong, S. T., Li, S. K., Yang, Q. F., Liu, Y. H., Wang, L. C., Xue, J. Q., Liu, J. G., Li, C. H., Wang, Y. H., Wang, Y. D., Song, H. X. and Zhao, J. R. 2012. Distribution, Yield Structure, and Key Cultural Techniques of Maize Super-High Yield Plots in Recent Years. Acta Agronomica Sinica, 38: 80–85.
- 13. Foster, J., Greer, J. and Thorbecke, E. 1984. A Class of Decomposable Poverty Measures. *Econometrica*, **52**(3): 761-766.

- Gini, C. 1921. Measurement of Inequality of Incomes. *Econ. J.*, 31(121): 124–126.
- Guo, Y., Fu, Y., Hao, F., Zhang, X., Wu, W., Jin, X., Bryant, C. B., and Senthilnath, J. 2021. Integrated Phenology and Climate in Rice Yields Prediction Using Machine Learning Methods. *Ecol. Indic.*, 120: 106935.
- 16. Guo, Y., Wu, W. and Bryant, C. R. 2019. Quantifying Spatio-Temporal Patterns of Rice Yield Gaps in Double-Cropping Systems: A Case Study in Pearl River Delta, China. Sustainability, 11(5): 1394.
- Grassini, P., Van Bussel, L. G. J., Van Wart, J., Wolf, J., Claessens, L., Yang, H., Boogaard, H., de Groot, H., van Ittersum, M. K. and Cassman, K. G. 2015. How Good Is Good Enough? Data Requirements for Reliable Crop Yield Simulations and Yield-Gap Analysis. Field Crop. Res., 177: 49–63.
- Guilpart, N., Grassini, P., Sadras, V. O., Timsina, J. and Cassman, K. G. 2017. Estimating Yield Gaps at the Cropping System Level. *Field Crop. Res.*, 206: 21-32
- Hasnain, N., Hossain, M. E. and Islam, M. K. 2015. Analysis of Technical Efficiency of Rice Farms in Meherpur District of Bangladesh. *Rabindra Journal*, 31(1): 174-183.
- Hasnat, G. T., Kabir, M. A. and Hossain, M. A. 2018. Major Environmental Issues and Problems of South Asia, Particularly Bangladesh. Handbook of Environmental Materials Management, PP. 1-40.
- Islam, M. Z., Begum, R., Sharmin, S. and Khan, A. 2017. Profitability and Productivity of Rice Production in Selected Coastal Area of Satkhira District in Bangladesh. *Int. J. Bus. Manag. Soc. Res.*, 3(1): 148-153.
- 22. Khan, A., Huda, F. A. and Alam, A. 2010. Farm Household Technical Efficiency: A Study on Rice Producers in Selected Areas of Jamalpur District in Bangladesh. *Eur. J. Soc. Sci.*, **14**(2): 262-271.
- Laborte, A. G., de Bie, K., Smaling, E. M. A., Moya, P. F., Boling, A. A. and Van Ittersum, M. K. 2012. Rice Yields and Yield Gaps in Southeast Asia: Past Trends and Future Outlook. *Eur. J. Agron.*, 36(1): 9-20.
- 24. Mamun, A. H. M. M., Ghosh, B. C. and Islam, S. M. R. 2015. Climate Change and



- Rice Yield in Bangladesh: A Micro Regional Analysis of Time Series Data. *Int. J. Sci. Res. Pub.*, **5(2)**: 01-08.
- Marin, F. R., Martha, G. B., Cassman, K. G. and Grassini, P. 2016. Prospects for Increasing Sugarcane and Bioethanol Production on Existing Crop Area in Brazil. *Bioscience*, 66(4): 307-316.
- 26. Meeusen, W. and van Den Broeck, J. 1977. Efficiency Estimation from Cobb-Douglas Production Functions with Composed Error. *Int. Econ. Rev.*, **18**: 435-444.
- 27. Menapace, L., Colson, G. and Raffaelli, R. 2012. Risk Aversion, Subjective Beliefs, and Farmer Risk Management Strategies. *Am. J. Agric. Econ.*, **95(2)**: 384-389.
- Meng, Q., Hou, P., Wu, L., Chen, X., Cui, Z. and Zhang, F. 2013. Understanding Production Potentials and Yield Gaps in Intensive Maize Production in China. *Field Crop Res.*, 143: 91-97.
- 29. Mondal, M. H. 2011. Causes of Yield Gaps and Strategies for Minimizing the Gaps in Different Crops of Bangladesh. *Bangladesh Journal of Agricultural Research*, **36(3)**: 469-476.
- 30. Moscardi, E. and de Janvry, A. 1977. Attitudes toward Risk among Peasants: An Econometric Approach. *Am. J. Agric. Econ.*, **59(4)**: 710-716.
- Mukasa, A. N. 2018. Technology Adoption and Risk Exposure among Smallholder Farmers: Panel Data Evidence from Tanzania and Uganda. World Dev., 105: 299-309.
- 32. Rashid, M. H., Shirazy, B. J., Ibrahim, M. and Shahidullah, S. M. 2017. Cropping Systems and Their Diversity in Khulna Region. *Bangladesh Rice Journal*, **21(2)**: 203-215.
- 33. Roy, A. D. 1952. Safety First and the Holding of Sssets. *Econ. J. Econ. Soc.*, **20**: 431–449.

- Roy, A. C, Rahman, M. A. and Khan, M. A. 2019. Yield Gap, Profitability and Inefficiency of Aman Rice in Coastal Areas of Bangladesh. *Progress. Agric.*, 30(4): 395-404.
- Shelley, I. J., Nosaka, M. T., Nakata, M. K., Haque, M. S. and Inukai, Y. 2016. Rice Cultivation in Bangladesh: Present Scenario, Problems and Prospects. *JICAD*, 14: 20-29.
- 36. SRDI. 2010. Soil Salinity Report in Bangladesh. Soil Resource Development Institute (SRDI), Ministry of Agriculture, Government of the People's Republic of Bangladesh, Dhaka, Bangladesh.
- 37. Tittonell, P. and Giller, K. E. 2013. When Yield Gaps Are Poverty Traps: The Paradigm of Ecological Intensification in African Smallholder Agriculture. *Field Crop. Res.*, **143**: 76-90.
- Van Oort, P.A.J., Saito, K., Tanaka, A., Amovin-Assagba, E., Van Bussel, L. G. J., Van Wart, J., de Groot, H., Van Ittersum, M. K., Cassman, K. G. and Wopereis, M. C. S. 2015. Assessment of Rice Self-Sufficiency in 2025 in Eight African Countries. Glob. Food Sec., 5: 1-11.
- 39. World Bank. 2017. Poverty and Equity Data Portal. Available at: http://povertydata.worldbank.org/poverty/country/BGD [Accessed on 12 May 2020]
- 40. Yusuf, S. A., Ashagidigbi, W. M. and Bwala, D. P. 2015. Poverty and Risk Attitude of Farmers in North-central, Nigeria. *J. Environ. Agric. Sci.*, **3**: 01-07.
- 41. Zakaria, M., Aziz, M. A., Hossain, M. I. and Rahman, N. M. F. 2014. Effects of Rainfall and Maximum Temperature on Aman Rice Production in Bangladesh: A Case Study for Last Decade. *Int. J. Sci. Technol. Res.*, **3(2)**: 131-137.

شکاف عملکرد، نگرش خطر پذیری، و وضعیت فقر برنجکاران فصل بارانی در مناطق ساحلی آسیب پذیر به آب و هوا در بنگلادش

س. سلطانا، م. ا. حسين، م. ا. خان، م. م. ح. پردهان، و س. م. ساها

چکیده

کشاورزان مناطق ساحلی در بنگلادش در برابر صدمات آب وهوایی که بهره وری کشاورزی و معیشت را تحت تاثیر قرار می دهد آسیب پذیر هستند. در این پژوهش، شکاف عملکرد، خطر پذیری، و وضعیت فقر برنجکاران فصل بارانی (Aman rice) بررسی شده ونیز رابطه بین آنها در مناطق ساحلی آسیب پذیر به آب و هوا درجنوب بنگلادش ارزیابی شد. به این منظور، ۱۲۵ برنجکار با روش ساده نمونه برداری اتفاقی برای تعیین شکاف عملکرد انتخاب شدند. برای محاسبه خطر پذیری، از مدل اول-خطر (safety-first model) استفاده شد و مدل Foster-Greer-Thorbecke برای بر آورد وضعیت فقر به کار رفت. نتایج تحقیق برای برنج فصل بارانی شکافهای عملکردی مهمی را آشکار ساخت، در حالیکه کشاورزان این موقعیت را داشتند تا با استفاده بهینه و مدیریت علمی از نهاده ها، محصول را افزایش دهند. شکاف های عملکردی انعکاسی بود از نگرش خطر گریزی کشاورزان مزبور بیشتر آن ها بسیار خطر گریز بودند. این پژوهش همچنین آشکار ساخت که نیمی از کشاورزان مزبور کشاورزان، تعداد غیر-فقیران افزایش نشان داد. بنا براین، نتایج تحقیق چنین اشاره دارد که برای مدیریت کشاورزان، تعداد غیر-فقیران افزایش نشان داد. بنا براین، نتایج تحقیق چنین اشاره دارد که برای مدیریت نگرش خطر گریزی کشاورزان، شکاف عملکرد باید کم شود، که این امر بهبود وضعیت فقر آنها را نیز تسهیل می کند.